DRAFT VERSION APRIL 26, 2022 Typeset using LATEX **twocolumn** style in AASTeX63

## A Model of Homologous Confined and Ejective Eruptions Involving Kink Instability and Flux Cancellation

Alshaimaa Hassanin, <sup>1</sup> Bernhard Kliem, <sup>2</sup> Norbert Seehafer, <sup>2</sup> and Tibor Török<sup>3</sup>

<sup>1</sup>Department of Astronomy, Space Science & Meteorology, Faculty of Science. University of Cairo. Cairo. Egypt

<sup>2</sup>Institute of Physics and Astronomy, University of Potsdam, 14476 Potsdam, Germany

<sup>3</sup>Predictive Science Inc., 9990 Mesa Rim Road, Suite 170, San Diego, CA 92121, USA

(Received 2021 November 3; Revised 2022 March 29; Accepted 2022 April 5)

#### **ABSTRACT**

In this study, we model a sequence of a confined and a full eruption, employing the relaxed end state of the confined eruption of a kink-unstable flux rope as the initial condition for the ejective one. The full eruption, a model of a coronal mass ejection, develops as a result of converging motions imposed at the photospheric boundary, which drive flux cancellation. In this process, parts of the positive and negative external flux converge toward the polarity inversion line, reconnect, and cancel each other. Flux of the same amount as the canceled flux transfers to a flux rope, increasing the free magnetic energy of the coronal field. With sustained flux cancellation and the associated progressive weakening of the magnetic tension of the overlying flux, we find that a flux reduction of  $\approx 11\%$  initiates the torus instability of the flux rope, which leads to a full eruption. These results demonstrate that a homologous full eruption, following a confined one, can be driven by flux cancellation.

Keywords: Active solar corona, Solar coronal mass ejections, Solar flares, Solar magnetic fields, Solar magnetic reconnection

#### 1. INTRODUCTION

A flux rope is a bundle of helically shaped field lines twisting around a common axis. In the solar corona, twisted magnetic fields are also highly sheared, i.e., strongly aligned with a polarity inversion line (PIL) of the photospheric flux. Before a flux rope is formed, the footpoints of magnetic-arcade field lines are always observed to shift along and toward the PIL, due to photospheric motions. A flux rope can then form via driven, slow "tether-cutting" reconnection of such a highly sheared field, which is associated with the cancellation of converging flux elements (van Ballegooijen & Martens 1989). The resulting twist is typically around one turn (Mackay & van Ballegooijen 2009), by which a filament can be supported.

Many filaments lose stability after a sufficient amount of flux shearing and cancellation and experience a confined eruption or evolve into a coronal mass ejection (CME). For example, Green et al. (2011) examined a CME on 2007 December 7 from NOAA Active Region (AR) 10977. They found that more than 34% of the AR flux canceled during the 2.5 days before the eruption, while  $\sim 30\%$  of the AR flux was transformed into the body of the flux rope. Similar results were obtained by Savcheva et al. (2012). Corre-

Corresponding author: Alshaimaa Hassanin shaimaa@sci.cu.edu.eg

spondingly, a category of eruption models assumes that a flux rope is formed before eruption onset and loses equilibrium through an ideal magnetohydrodynamic (MHD) instability (van Tend & Kuperus 1978; Forbes & Isenberg 1991; Fan & Gibson 2003; Török & Kliem 2005 (henceforth TK05); Kliem & Török 2006; Bobra et al. 2008). In contrast, reconnection models (Moore et al. 2001; Karpen et al. 2012; Jiang et al. 2021) propose that a flux rope is formed by the fast "flare" reconnection during the eruption, effectively excluding its earlier formation by flux cancellation.

Eruptions occasionally occur as homologous sequences, i.e., events of similar morphology originating at the same PIL (e.g., Vemareddy 2017; Dhakal et al. 2020). Of special interest are series of smaller confined events that can gradually destabilize a filament system and culminate in a CME (Fletcher & Warren 2003; Shen et al. 2011; Panesar et al. 2015; Liu et al. 2016; Polito et al. 2017; Wang et al. 2019). They could provide an additional mechanism for the buildup of a flux rope through their flare reconnection, which is topologically identical to tether-cutting reconnection (e.g., Patsourakos et al. 2013; Kliem et al. 2021). The underlying driver, however, appears to be flux cancellation acting during the sequence of eruptions. This has been seen particularly clearly in miniature versions of this process involving the repeated confined eruption of mini filaments that culminated in a coronal jet (Panesar et al. 2016, 2017). However, existing models of homologous eruptions rely on either sustained flux emergence (MacTaggart & Hood 2009; Chatterjee & Fan 2 HASSANIN ET AL.

2013; Archontis et al. 2014) or sustained shearing motions (DeVore & Antiochos 2008; Soenen et al. 2009); neither addresses the role of flux cancellation. Moreover, they produce sequences of confined eruptions or of CMEs only.

Here, we extend these works by presenting the first MHD simulations of a homologous sequence of eruptions that shows a transition from a (not necessarily small) confined eruption to a CME. The sequenceincludes the re-formation of a flux rope after the first, kink-instability-driven eruption, as in Hassanin & Kliem (2016) and Hassanin et al. (2016) (henceforth HK16 and HKS16, respectively). The configuration is then driven toward the second, ejective eruption by continuous flux cancellation resulting from imposed photospheric motions converging at the PIL. This forms a new flux rope under the re-formed one, wrapping around its legs. We consider the role of ideal MHD instability, for both flux ropes, vs. magnetic reconnection for the onset of the full eruption.

#### 2. NUMERICAL MODEL

A simplified model is adopted for the first eruption, namely that of a pre-existing flux rope experiencing the helical kink instability in the torus-stable regime, which yields a confined eruption (TK05, HK16, HKS16). A more realistic modeling would include the buildup of the initially unstable flux rope by flux cancellation. As this typically yields a kink-stable flux rope, a two-scale photospheric flux distribution would be the most general requirement for the first eruption (triggered by the torus instability) to stay confined (Kliem et al. 2021). This is numerically highly demanding and left for a future investigation.

We start from the same basic simulation setup as in HK16. The force-free magnetic flux rope in the coronal volume,  $\{z>0\}$ , is a modified Titov & Démoulin (1999; henceforth TD99) equilibrium (Figure 1(b)). The source of the fluxrope field is a toroidal current channel with major and minor radii R and a, respectively, placed in the y-z plane with the center at z = -d (TD99). The Lorentz self-force of the rope is balanced by the field of two subphotospheric magnetic sources of strength  $\pm q$ , which are placed at the symmetry axis of the torus at distances  $x = \pm L$  from the torus plane and introduce the external poloidal ("strapping") field,  $B_{\rm ep}$ . Here, we replace the line current of TD99, which exerts the external toroidal ("guide" or "shear") field,  $B_{et}$ , with a double-dipole system (TK05). We use the same normalized geometrical parameters as in HK16, except for a smaller distance L of the external polarities (or model "sunspots") and a slightly smaller a, resulting in  $R \approx 1.83$ , L = 1.75 and  $a \approx 0.34$ , where lengths are normalized by the initial apex height,  $h_0 = R - d$ . The field strength  $B_0$ , density  $\rho_0$  and corresponding Alfvén velocity  $V_{A0}$  at the apex of the initial flux-rope axis are chosen as further normalization variables. Time is measured by the Alfvén time,  $\tau_A = h_0/V_{A0}$ . The zero-beta, compressible ideal MHD equations, identical to Equations (1)-(4) in HK16, are integrated using a modified two-step Lax-Wendroff scheme (Török & Kliem 2003). A stretched grid of size 32<sup>3</sup> is used, with a resolution of 0.02

in the relevant inner part of the box. Closed boundaries are implemented by setting the velocity at the boundaries to zero.

We deeply relax the configuration resulting from the first eruption and reset the time to zero. We then impose a localized converging-flow pattern at the bottom plane with constant velocity  $u_{\rm conv}$  and short ramp-up and ramp-down phases, which transports part of the flux from both external polarities toward the PIL. Enhanced numerical magnetic diffusion is introduced at the bottom plane in a strip around the PIL, adjusted such that a strong pileup of the approaching flux elements is avoided.

#### 3. RESULTS AND ANALYSIS

# 3.1. Confined Eruption

HK16 and HKS16 demonstrated that the helical kink instability can initiate the eruption of a flux rope and yield a well-fitting model of the confined filament eruption on 2002 May 27 (Ji et al. 2003; Alexander et al. 2006). Here we use the same representative value for the ratio  $B_{\rm et}/B_{\rm ep} \approx 1$ at the apex of the rope but a slightly higher initial twist of  $\phi = 4.5\pi$  to emphasize the confinement by the overlying flux even more. The relatively strong guide field yields an opposing force when displaced by the instability. Jointly with the strapping field, this inhibits a full eruption (TK05; Myers et al. 2015; Filippov 2020). Figure 1(a) shows that the rope immediately begins to rise, as in HK16 and HKS16. Subsequently, the instability saturates, and the maximum height is reached at  $h_{\text{max}} = 6.7$ . During the rise, the rope develops a clear helical (inverse-gamma) shape (Figure 1(c)), which shows a strong conversion of twist into writhe of the rope axis (Török et al. 2010), the typical signature of the helical kink instability. Two reconnection processes follow. The first reconnection occurs between the flux rope and the overlying flux, splitting the top part of the rope (Figure 1(d)). The reconnected field lines shrink toward the surface. The second reconnection proceeds between the legs of the fully split rope, forming a new rope with a significantly weaker, subcritical twist of  $\phi \sim 2\pi$  in the torus-stable height range (Figure 1(e); see also Figure 3(a) below). The configuration is then deeply relaxed, including enhanced diffusion during t = 240-280, until the residual velocities stay below  $10^{-4}$ .

# 3.2. Buildup of the erupting flux rope

The imposed converging flows in our model extend between the PIL and the outer area of the model sunspots, mimicking the relevant part of the moat flow on the Sun. We choose the smallest extent in the inflow direction that allows a second eruption. For numerical convenience, we set  $u_{\rm conv}=0.01$ . This is higher than that on the Sun by about an order of magnitude, but sufficiently below the coronal Alfvén velocity, ensuring a quasistatic coronal evolution (albeit at velocities typical of the slow-rise phase). As a result, a part of the flux from each sunspot is transported toward the PIL, where it annihilates with the opposite-polarity flux due to magnetic diffusion. This captures the key element of photospheric flux cancellation for the formation and flux feeding

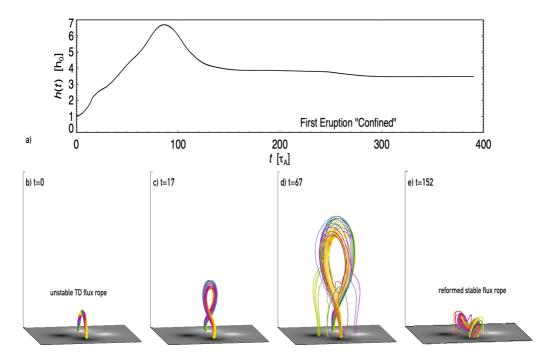


Figure 1. Confined eruption. (a) Rise profile of the fluid element at the apex of the initial flux rope's magnetic axis. (b)–(e) Main features of the confined eruption.

of a coronal flux rope—the reconnection of the sheared coronal flux originally rooted in the disappearing photospheric flux (Amari et al. 2003, 2011; Aulanier et al. 2010). The addition of current-carrying flux energizes the rope and raises its equilibrium height. Simultaneously, the overlying flux is reduced. Both effects weaken the stability of the rope and facilitate its eruption (Mackay & van Ballegooijen 2006; Green et al. 2011; Panesar et al. 2016, 2017; Yardley et al. 2016).

Figure 2 shows the transformation of sheared into twisted coronal flux. A part of the flux in the original TD99 rope does not participate in the re-formation during the confined eruption but rather forms sheared loops (Figure 2(a)). The converging motions advect one of their footpoints toward the PIL, thereby strongly increasing their shearand alignment with the PIL (Figure 2(b)). When the photospheric flux they are rooted in cancels (annihilates in our simulation), the loops reconnect across the PIL, detach from the base, and form longer field lines that wrap around the growing flux rope from below, with a total twist of about one turn. The reconnected flux develops a strongly sigmoidal shape because it originates from strongly sheared loops passing over the legs of the reformed flux rope ( $B_{\rm et} \sim B_{\rm ep}$ ). The triple PIL crossing (Figures 2(b)-(d)) is observed in some soft X-ray sigmoids (e.g. Green et al. 2011).

In the center of the configuration, all reconnected flux runs under the re-formed rope. There is no reconnected flux passing over its apex, although the inflow area covers most of the space between its footprints. We find that the reconnected flux forms a new flux rope, which, although closely wrapped around the legs of the re-formed rope, remains separate in the area of the apex (Figures 3(b) and (d)). Additionally, all vol-

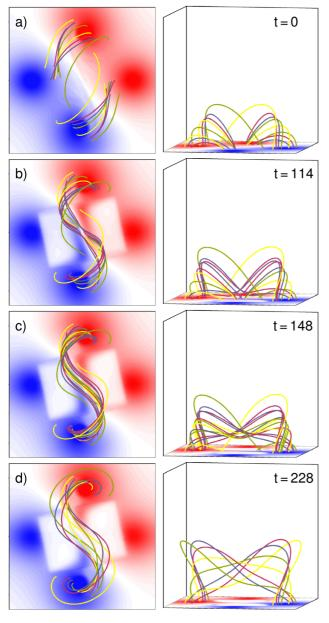
ume currents (except current layers) accumulate in the new rope (Figure 3(h)). The configuration inherits the nonneutralized current flow from the initial TD99 equilibrium.

# 3.3. Ejective Eruption

The photospheric flows drive an upflow above the area of convergence, resulting in the slow inflation of the coronal field (Figure 3(g); Török et al. 2018). Consequently, the flux ropes show a slow rise (Figures 4(a–c)), which is also due to their increasing equilibrium height. The rise velocity is of the same magnitude as that of the converging flows, a property verified in the range  $u_{\rm conv}=0.003$ –0.03. The tether-cutting reconnection proceeds in a small vertical current layer low in the box ( $z \le 0.3$ ) and decreases strongly with decreasing rate of flux cancellation after  $t \approx 200$  (Figures 3(g), 4(d), and 5(a)).

The onset of the second eruption is evident from the onset of exponential acceleration (indicating instability), which is shown by the (similar) rise profiles of both flux ropes. It occurs at  $t \approx 385$  for the newly formed flux rope and at  $t \sim 400$  for the re-formed one (Figure 4(c)). From this delay and the dominance in the current flow, we conclude that the exponential rise of the newly formed flux rope initiates the eruption.

Up- and downward reconnection outflows reappear at the z-axis only at t = 442 (Figure 5(b)). We cannot exclude an earlier onset away from the z-axis in the vertical current sheet that steepens above the PIL at  $z \ge 0.3$  and  $t \ge 280$ . This is difficult to diagnose in the presence of the guide field and overall upflow. However, if present, the long delay for the spreading of such reconnection to the center of the eruption calls into question a reconnection-dominated onset, as does



**Figure 2.** Transformation of sheared into twisted coronal flux by converging motions and flux cancellation at the photosphere.

the fact that the ropes move away from the upper edge of the reconnection outflow at all times (Figure 5).

The twist of the new flux rope at t=385 is numerically estimated from the field in the apex cross section and the length of the approximately determined axis field line to be  $\phi < 2.5\pi$ . This is an upper limit, because the legs are less twisted than the apex region, and reveals stability with respect to the helical kink mode. The decay index,  $n=-d\log B_{\rm pot,pol}/d\log z$ , is determined from the horizontal poloidal component (perpendicular to the new flux rope at its apex) of the potential field computed from the magnetogram at t=385. We find n(z=3.5)=2.0 at the po-

sition of the fluid element monitored in Figures 4(a–c) and n(z=2.7)=1.7 at the (slower rising) geometric center of the new flux rope. This indicates clearly that the new flux rope is torus unstable, with the relatively high values of the decay index being consistent with the stabilizing effect of the relatively strong  $B_{\rm et}$  and the bald-patch topology under the rope (Figure 3(h)). The even higher decay index value at the position of the re-formed flux rope is irrelevant because only a weak current flows there. We note that, with a weaker initial shear of the reconnecting flux, the new flux rope would develop a higher twist and linkage with the re-formed rope, which could then play a stronger role in the destabilization.

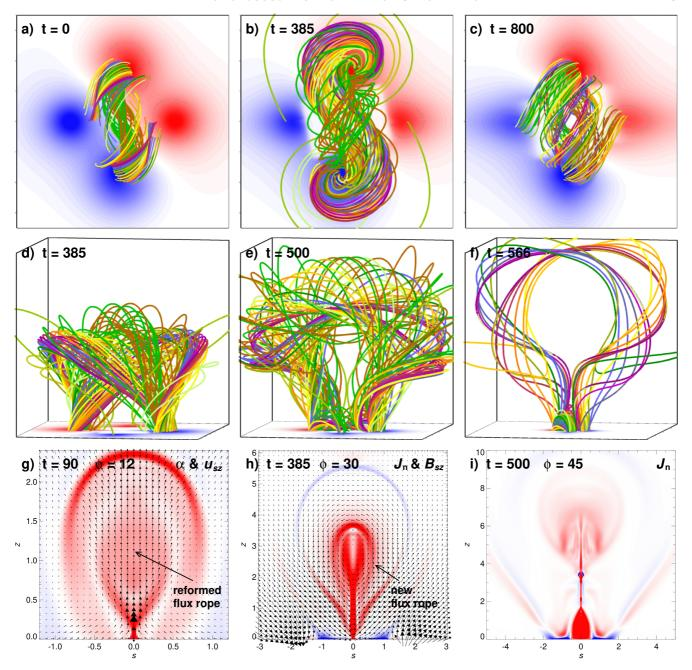
As in the standard flare model, the vertical current sheet steepens and stretches upward with the rise of the unstable flux (Figure 3(i)). The resulting, initially amplifying feedback between torus instability and fast, plasmoid-mediated reconnection raises the growth rate of the rise (Figure 4(c)) and dominates the eruption during the main rise from  $t \sim 450$ until the upper boundary is approached after  $t \sim 600$ , i.e., a full eruption occurs. The reconnection involves not only ambient flux but also the legs of the flux ropes, which yields two weakly twisted flux bundles connecting each footprint of the original rope with the vicinity of the conjugate footprint (Figure 3(c)). These would likely merge, again re-forming a flux rope, if further converging flows were applied. The eruptions in our model are homologous—driven by flux ropes with nearly identical footprints, passing over a very similar PIL.

### 3.4. Reduction of the photospheric flux

Figure 4(d) shows that the total flux continuously decreases with time. It has been demonstrated through modeling of eruption source regions that an eruption occurs only when the axial flux in the rope surpasses a critical value in the range of  $\sim 10$ –25% of the AR flux (Bobra et al. 2008; Su et al. 2011). Combined observational and modeling studies of flux cancellation leading to an eruption mostly found similar values of  $\sim 10$ –30%, in one case  $\sim 50\%$  (Green et al. 2011; Savcheva et al. 2012; Yardley et al. 2016). Numerical investigations of eruption triggering by flux cancellation indicate values of 6-10% (Amari et al. 2010; Aulanier et al. 2010). These relatively low numerical thresholds may result from the greater coherence of the formed flux rope in the coherent field of the numerical models. The reduction of the photospheric flux in the present study amounts to  $\approx 11\%$  of the initial flux by t = 385. On the Sun, flux cancellation is driven by photospheric motions that are independent of the onset of eruption. We also let the imposed motions continue past the onset time, until t = 600. The flux cancellation eventually ceases when the converged flux is nearly completely annihilated at the PIL. Subsequently, the dynamical evolution also ceases.

# 3.5. Storage and release of magnetic energy

The photospheric flux cancellation gradually builds up flux and magnetic energy in the core of the AR and eventually destabilizes the flux rope. The evolution of the total mag-

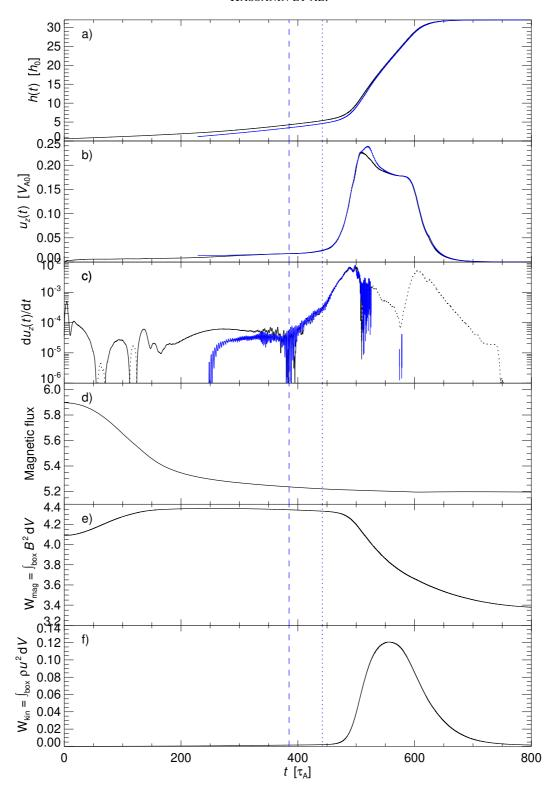


**Figure 3.** Ejective eruption. (a)–(f) Magnetogram,  $B_z(x,y,0,t_i)$ , and field lines of the re-formed flux rope (green/brown; drawn from each of the original rope's footprints) and of the reconnecting flux that forms a new rope (rainbow colors; a subset is shown in Figure 2). The displayed volume is  $7^3$  (a)–(d),  $10^3$  (e), and  $20^3$  (f). (g)–(i) Vertical cuts, centered at the z-axis and rotated by  $\phi$  (in degrees), of the force-free parameter,  $\alpha = J_{\parallel}/B$ , and normal (out-of-plane) current-density component,  $J_n$ . Overlaid are in-plane velocity vectors,  $u_{sz}$ , and field vectors,  $B_{sz}$ .

netic and kinetic energies is plotted in Figures 4(e–f). The quasistatic photospheric motions and associated flux cancellation lead to a gradual increase of the magnetic energy up to  $t\approx 250$ , while the energy of the potential field decreases and the kinetic energy remains negligible. The free magnetic energy,  $(W_{\rm mag}-W_{\rm pot})/W_{\rm pot}$ , grows from 28% at t=0 to 56% at t=385. As a result of the eruption, part of the magnetic energy is converted into kinetic energy. The free energy then

declines to 31% at t=800. For completeness, we note that the ratio of current-carrying to total magnetic helicity in the box peaks at a vlaue of 0.23 at eruption onset (t=385), significantly lower than the critical ratio for the onset of the torus instability of  $\simeq 0.29 \pm 0.01$  suggested by Zuccarello et al. (2018).

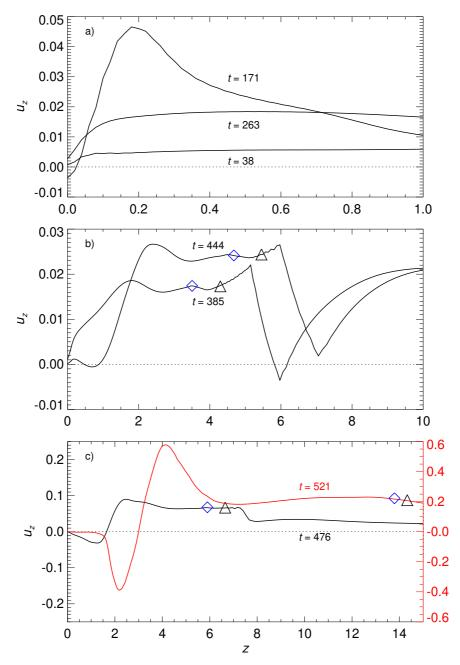
# 4. CONCLUSIONS AND DISCUSSION



**Figure 4.** (a)–(c) Rise profiles of the fluid elements at the apex points of the re-formed (black) and new (blue) flux ropes after imposing converging photospheric flows (deceleration shown dotted). The latter fluid element is formed at the *z*-axis due to the inflows and reconnection and, therefore, cannot be traced from t = 0. (d) Magnetic flux, (e) magnetic, and (f) kinetic energies in the box. Vertical dashed (dotted) lines mark the onset of instability ("flare" reconnection at the *z*-axis).

This paper presents a study of flux rope buildup in a sheared field by the flux cancellation and reconnection en-

forced by photospheric flows converging at the PIL. In full



**Figure 5.** Profiles of  $u_z(0,0,z,t_i)$ . (a) Snapshots before, at peak of, and after "tether-cutting" reconnection. (b) Before and immediately after the onset of "flare" reconnection flows at the z-axis. (c) Rapid rise of flare reconnection. Black and blue symbols mark the flux rope apex positions plotted in Figure 4(a).

agreement with observations, theoretical concepts (van Ballegooijen & Martens 1989) and previous simulations, the process is demonstrated to build free magnetic energy in the topology of a coronal flux rope up to the onset of eruption, due to ideal MHD instability. The sigmoidal rope is weakly twisted ( $\sim 1$  turn), therefore, the torus instability occurs.

The formation of a coherent, unstable flux rope is facilitated by imposing coherent converging flows that extend along a major part of the PIL under the rope. A lower degree

of coherence is likely to raise the required amount of canceled flux from our result of  $\approx 11\%$  of the AR flux to a value closer to observational estimates and will be implemented in future work.

Similar to previous simulations that included flux cancellation driven by converging flows or diffusive transport of magnetic flux toward the PIL (Amari et al. 2003, 2011; Aulanier et al. 2010), our investigation also demonstrates that an extended vertical current sheet (Mikic & Linker 1994) does not

8 HASSANIN ET AL.

form prior to an eruption; a flux rope forms instead. Alternative eruption models require such a current sheet to form before reconnection can initiate an eruption (Jiang et al. 2021). Hence, they work only if the converging transport and cancellation of photospheric flux are excluded.

A new aspect of our model is the combination with a confined eruption, driven here by a kink-unstable flux rope. Employing the relaxed end state as the initial condition for the main simulation, we present a model for homologous eruptions. For the first time, a series of confined and ejective eruptions, and a homologous eruption driven by flux cancellation, are obtained. Because cancellation also weakens the overlying flux, a series of confined homologous events may present a natural path toward a CME, unless the overlying flux is fully restored by the eruptions (HK16; Figure 3(c)). Extensions of the model are planned to address these aspects and their parametric dependence through more com-

plex sequences of homologous eruptions, driven entirely by flux cancellation.

### **ACKNOWLEDGMENTS**

We gratefully acknowledge helpful comments by Dr. M. del Valle, Prof. R. Santos de Lima, and a very constructive report by the referee. We appreciate the support from the DAAD, the DFG, L'Oréal-UNESCO For Women in Science Young Talents Program-Egypt, from NASA under Grants 80NSSC17K0016, 80NSSC18K1705, 80NSSC19K0082, 80NSSC19K0860, and 80NSSC20K1274, and from NSF's PREEVENTS program under Grant ICER-1854790. T.T. was additionally supported by NRL Contract N0017319C2003 to Predictive Science Inc., a subcontract of NASA LWS grant 80QTR19T0084.

#### REFERENCES

Alexander, D., Liu, R., & Gilbert, H. R. 2006, ApJ, 653, 719, doi: 10.1086/508137

Amari, T., Aly, J. J., Luciani, J. F., Mikic, Z., & Linker, J. 2011, ApJL, 742, L27, doi: 10.1088/2041-8205/742/2/L27

Amari, T., Aly, J. J., Mikic, Z., & Linker, J. 2010, ApJL, 717, L26, doi: 10.1088/2041-8205/717/1/L26

Amari, T., Luciani, J. F., Aly, J. J., Mikic, Z., & Linker, J. 2003, ApJ, 585, 1073, doi: 10.1086/345501

Archontis, V., Hood, A. W., & Tsinganos, K. 2014, ApJL, 786, L21, doi: 10.1088/2041-8205/786/2/L21

Aulanier, G., Török, T., Démoulin, P., & DeLuca, E. E. 2010, ApJ, 708, 314, doi: 10.1088/0004-637X/708/1/314

Bobra, M. G., van Ballegooijen, A. A., & DeLuca, E. E. 2008, ApJ, 672, 1209, doi: 10.1086/523927

Chatterjee, P., & Fan, Y. 2013, ApJL, 778, L8, doi: 10.1088/2041-8205/778/1/L8

DeVore, C. R., & Antiochos, S. K. 2008, ApJ, 680, 740, doi: 10.1086/588011

Dhakal, S. K., Zhang, J., Vemareddy, P., & Karna, N. 2020, ApJ, 901, 40, doi: 10.3847/1538-4357/abacbc

Fan, Y., & Gibson, S. E. 2003, ApJL, 589, L105, doi: 10.1086/375834

Filippov, B. P. 2020, Astronomy Reports, 64, 272, doi: 10.1134/S106377292002002X

Fletcher, L., & Warren, H. P. 2003, in LNP, Vol. 612, EnergyConversion and Particle Acceleration in the Solar Corona, ed.K.-L. Klein, (Berlin, Heidelberg, New York: Springer) 58

Forbes, T. G., & Isenberg, P. A. 1991, ApJ, 373, 294, doi: 10.1086/170051

Green, L. M., Kliem, B., & Wallace, A. J. 2011, A&A, 526, A2, doi: 10.1051/0004-6361/201015146 Hassanin, A., & Kliem, B. 2016, ApJ, 832, 106, doi: 10.3847/0004-637X/832/2/106

Hassanin, A., Kliem, B., & Seehafer, N. 2016, AN, 337, 1082, doi: 10.1002/asna.201612446

Ji, H., Wang, H., Schmahl, E. J., Moon, Y.-J., & Jiang, Y. 2003, ApJL, 595, L135, doi: 10.1086/378178

Jiang, C., Feng, X., Liu, R., et al. 2021, Nature Astronomy, 5, 1126, doi: 10.1038/s41550-021-01414-z

Karpen, J. T., Antiochos, S. K., & DeVore, C. R. 2012, ApJ, 760, 81, doi: 10.1088/0004-637X/760/1/81

Kliem, B., Lee, J., Liu, R., et al. 2021, ApJ, 909, 91, doi: 10.3847/1538-4357/abda37

Kliem, B., & Török, T. 2006, PhRvL, 96, 255002, doi: 10.1103/PhysRevLett.96.255002

Liu, R., Kliem, B., Titov, V. S., et al. 2016, ApJ, 818, 148, doi: 10.3847/0004-637X/818/2/148

Mackay, D. H., & van Ballegooijen, A. A. 2006, ApJ, 641, 577, doi: 10.1086/500425

—. 2009, SoPh, 260, 321, doi: 10.1007/s11207-009-9468-9

MacTaggart, D., & Hood, A. W. 2009, A&A, 508, 445, doi: 10.1051/0004-6361/200913197

Mikic, Z., & Linker, J. A. 1994, ApJ, 430, 898, doi: 10.1086/174460

Moore, R. L., Sterling, A. C., Hudson, H. S., & Lemen, J. R. 2001, ApJ, 552, 833, doi: 10.1086/320559

Myers, C. E., Yamada, M., Ji, H., et al. 2015, Nature, 528, 526, doi: 10.1038/nature16188

Panesar, N. K., Sterling, A. C., Innes, D. E., & Moore, R. L. 2015, ApJ, 811, 5, doi: 10.1088/0004-637X/811/1/5

Panesar, N. K., Sterling, A. C., & Moore, R. L. 2017, ApJ, 844, 131, doi: 10.3847/1538-4357/aa7b77

- Panesar, N. K., Sterling, A. C., Moore, R. L., & Chakrapani, P. 2016, ApJL, 832, L7, doi: 10.3847/2041-8205/832/1/L7
- Patsourakos, S., Vourlidas, A., & Stenborg, G. 2013, ApJ, 764, 125, doi: 10.1088/0004-637X/764/2/125
- Polito, V., Del Zanna, G., Valori, G., et al. 2017, A&A, 601, A39, doi: 10.1051/0004-6361/201629703
- Savcheva, A. S., Green, L. M., van Ballegooijen, A. A., & DeLuca, E. E. 2012, ApJ, 759, 105, doi: 10.1088/0004-637X/759/2/105
- Shen, Y.-D., Liu, Y., & Liu, R. 2011, Research in Astronomy and Astrophysics, 11, 594, doi: 10.1088/1674-4527/11/5/009
- Soenen, A., Zuccarello, F. P., Jacobs, C., et al. 2009, A&A, 501, 1123, doi: 10.1051/0004-6361/200911877
- Su, Y., Surges, V., van Ballegooijen, A., DeLuca, E., & Golub, L. 2011, ApJ, 734, 53, doi: 10.1088/0004-637X/734/1/53
- Titov, V. S., & Démoulin, P. 1999, A&A, 351, 707
- Török, T., Berger, M. A., & Kliem, B. 2010, A&A, 516, A49, doi: 10.1051/0004-6361/200913578

- Török, T., & Kliem, B. 2003, A&A, 406, 1043, doi: 10.1051/0004-6361:20030692
- —. 2005, ApJ, 630, L97, doi: 10.1086/462412
- Török, T., Downs, C., Linker, J. A., et al. 2018, ApJ, 856, 75, doi: 10.3847/1538-4357/aab36d
- van Ballegooijen, A. A., & Martens, P. C. H. 1989, ApJ, 343, 971, doi: 10.1086/167766
- van Tend, W., & Kuperus, M. 1978, SoPh, 59, 115, doi: 10.1007/BF00154935
- Vemareddy, P. 2017, ApJ, 845, 59, doi: 10.3847/1538-4357/aa7ff4
- Wang, W., Zhu, C., Qiu, J., et al. 2019, ApJ, 871, 25,
  - doi: 10.3847/1538-4357/aaf3ba
- Yardley, S. L., Green, L. M., Williams, D. R., et al. 2016, ApJ, 827, 151, doi: 10.3847/0004-637X/827/2/151
- Zuccarello, F. P., Pariat, E., Valori, G., & Linan, L. 2018, ApJ, 863, 41, doi: 10.3847/1538-4357/aacdfc